

Daily Derivatives & Market Report

CONTENTS

Page No.	Particulars
2	Market Summary
3	Nifty Futures – Derivatives Snap
4	Bank Nifty Futures – Derivatives Snap
5	Activity in Nifty Options
6	What do Nifty Technical suggest
7	Derivative Analysis
8	Disclaimer

Index Trend Analysis

Pivot(Daily)	Close	S2	S1	Pivot	R1	R2	Daily	Weekly	Monthly
Nifty	10738	10492	10615	10684	10806	10875	Buy	Neutral	Neutral
Sensex	35779	34932	35356	35591	36015	36250	Buy	Neutral	Neutral
Nifty Futures	10780	10512	10646	10722	10856	10933	Buy	Neutral	Neutral
Bank Nifty	26644	26052	26348	26510	26806	26968	Buy	Neutral	Neutral
CNX IT	14739	14437	14588	14672	14823	14907	Buy	Buy	Buy
CNX Midcap	17420	16905	17162	17297	17555	17689	Neutral	Sell	Neutral
CNX Small Cap	6214	6024	6119	6168	6264	6313	Neutral	Sell	Neutral



Market Summary

Domestic Indices	Close	Points	% Chg
SENSEX	35779.1	629.1	1.8
NIFTY	10737.6	188.5	1.8
MIDCAP	15040.8	371.5	2.5
SMLCAP	14404.0	345.3	2.5
BSEFMC	11648.8	208.6	1.8
AUTO	20675.3	715.0	3.6
POWER	1914.7	35.4	1.9
REALTY	1808.5	70.8	4.1
BSE IT	14488.5	143.0	1.0
BANKEX	29806.3	576.4	2.0
OILGAS	13093.1	248.1	1.9
METAL	11719.4	288.9	2.5

Currency Futures	Close	Pre. Pts	% Chg
27-Dec-18 EUR-INR	81.88	82.17	-0.35
27-Dec-18 USD-INR	72.12	72.03	0.12
27-Dec-18 GBP-INR	90.47	90.98	-0.56
27-Dec-18 JPY-INR	63.68	63.82	-0.22

Advance/ Decline	Adv	Dec	Un Ch.
NSE	1470	308	82
BSE	1901	678	124

FII/DII Capital Mkt*	Buy	Sell	Net
FII	4177	5476	(1299)
DII	4215	3094	1121

^{*}NOTE: - FII AND DII data figure is provisional

Market Commentary

Key Indian equity benchmarks geared up on Wednesday to end the trading session with plenty of gains i.e. 1.79%, ahead of macroeconomic data of industrial production and consumer price inflation to be released after the market hours. The start of day was cheerful, aided by reports that the Reserve Bank will infuse Rs 10.000 crore into the market through open market operations (OMOs) on December 13. Adding some enthusiasm on the street, Industry body CII said that the appointment of former bureaucrat Shaktikanta Das as the new Reserve Bank of India (RBI) Governor comes as a huge sentiment booster to the industry and expressed confidence that he will take urgent steps to address the liquidity squeeze in economy. Das was appointed as the new governor of the RBI, a day after his predecessor Urjit Patel's resignation. Domestic sentiments also got boost, with another report stating that markets regulator SEBI will discuss a slew of measures at its board meeting on December 12 for expanding its offer for sale framework to more companies, relax its norms for clubbing of investment limits by established foreign investors and tighten insider trading rules.

In the second half of the session, the markets gained traction to reach their intraday high points, tracking really in global markets. The markets participants remained encouraged, as Asian Development Bank (ADB) retained Indian growth forecast at 7.3 percent for the current fiscal and 7.6 percent for the next financial year 2019-20,

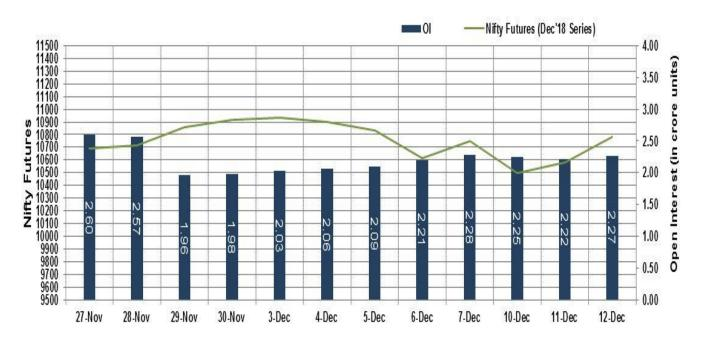
Market Turnover & FII Derivative Data

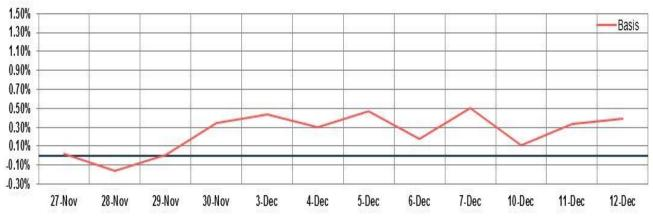
Market TO	Current	Previous	Net%
BSE CASH	2927	2605	12
NSE CASH	32069	33259	(4)
NSE FO	956463	1219439	(22)

FII Derivatives	Buy	Sell	Net
Ind. Futures	2896	3384	(489)
Ind. Options	105555	104255	1301
Stk. Futures	13400	13405	(5)
Stk. Options	7478	7287	191



Nifty Futures

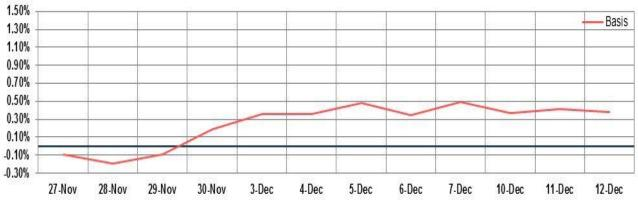






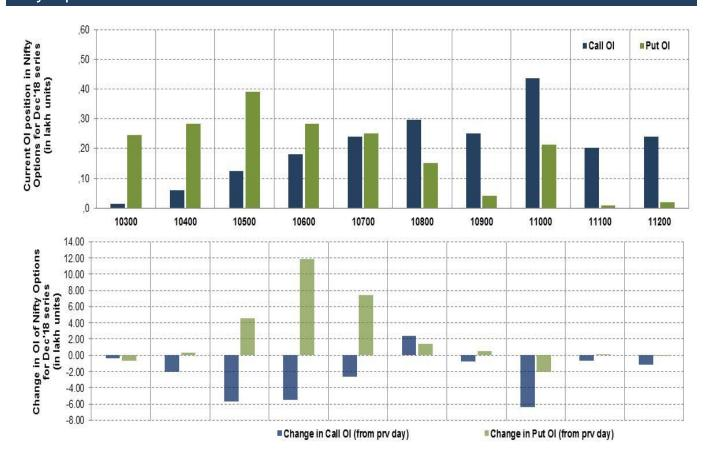
Bank Nifty Futures







Nifty Options



Note – Change in OI of Nifty Options refers to change from previous trading day Source-NSE, SIHL Derivatives Research (Institutional Equities)

- → Among Nifty calls 11,000 SP from the Dec month expiry was the most active call with a reduction of 0.63 million in open interest.
- → Among Nifty puts, 10,500 SP from the Dec month expiry was the most active put with an addition of 0.45 million open interests.
- \rightarrow The maximum OI outstanding for Calls was at 11,000 SP (4.35mn) and that for Puts was at 10,500 SP (3.91mn)



Nifty Technical & Indices Levels



Nifty Cash prices have settled at 10737.60 up by 1.79 percent from the previous close. On the upper side it has resistance of 10800 and 10850 levels, while lower side it has support of 10650 and 10600 levels. Intraday traders should be cautious and take position accordingly.

Fresh Longs ↑ Open Interest ↑ Pr					
Script	Prev. OI	Cur. OI	% Chg. OI	LTP	Price % Chg
TVSMOTOR	5,277,000	7,403,000	40.29	573.45	3.49
CHOLAFIN	701,500	822,500	17.25	1245.65	4.19
IGL	5,494,500	6,374,500	16.02	251.90	0.82
ORIENTBANK	10,698,000	11,994,000	12.11	89.10	6.26
Short-Covering ↓ Open Interest	Price				
Script	Prev. OI	Cur. OI	% Chg. Ol	LTP	Price % Chg
TATAGLOBAL	11,362,500	10,662,750	-6.16	213.30	4.79
IDEA	141,526,000	131,593,000	-7.02	34.70	0.87
BANKINDIA	26,586,000	24,714,000	-7.04	85.85	7.51
BALKRISIND	2,581,600	2,392,000	-7.34	938.25	4.41
Fresh Shorts ↑ Open Interest ↓ P					
Script	Prev. OI	Cur. OI	% Chg. OI	LTP	Price % Chg
GODREJIND	1,542,000	1,813,500	17.61	548.65	-0.93
DRREDDY	3,184,500	3,637,000	14.21	2600.00	-4.40
LUPIN	7,972,300	8,402,100	5.39	824.85	-1.67
HINDPETRO	18,575,550	19,457,550	4.75	220.40	-0.16
Long Unwinding ◆ Open Interest					
Script	Prev. OI	Cur. OI	% Chg. Ol	LTP	Price % Chg
SUZLON	275,355,000	274,320,000	-0.38	5.30	-0.93
TITAN	12,973,500	12,904,500	-0.53	934.50	-0.01
GLENMARK	4,109,000	4,073,000	-0.88	660.75	-0.89
HEXAWARE	3,372,000	3,096,000	-8.19	330.30	-0.56

Disclaimer:

The Information provided by SMS or in newsletter or in any document has been prepared by Shah Investor's Home Ltd (SIHL). The Information provided by SMS or in newsletter does not constitute an offer or solicitation for the purchase or sale of any financial instrument or as an official confirmation of any transaction. The information contained herein is from publicly available data or other sources believed to be reliable, but we do not represent that it is accurate or complete and it should not be relied on as such. SIHL or any of its affiliates/ group companies shall not be in any way responsible for any loss or damage that may arise to any person from any inadvertent error in the information contained in this report or SMS. This Information provided by SMS, reports or in newsletter is provided for assistance only and is not intended to be and must not alone be taken as the basis for an investment decision. The user assumes the entire risk of any use made of this information. Each recipient of this Information provided by SMS, report or in newsletter should make such investigation as it deems necessary to arrive at an independent evaluation of an investment in the securities of companies referred to in this information provided by SMS, report or in newsletter (including the merits and risks involved), and should consult his own advisors to determine the merits and risks of such investment. The investment discussed or views expressed may not be suitable for all investors. This information is strictly confidential and is being furnished to you solely for your information.

The information should not be reproduced or redistributed or passed on directly or indirectly in any form to any other person or published, copied, in whole or in part, for any purpose. The information provided by report or SMS is not directed or intended for distribution to, or use by, any person or entity who is a citizen or resident of or located in any locality, state, country or other jurisdiction, where such distribution, publication, availability or use would be contrary to law, regulation or which would subject SIHL and affiliates/ group companies to any registration or licensing requirements within such jurisdiction. The distribution of this Information provided by SMS or in newsletter in certain jurisdictions may be restricted by law, and persons in whose possession this Information provided by SMS or in newsletter comes, should inform themselves about and observe, any such restrictions. The information given or Information provided by SMS, report or in newsletter is as of the date of the issue date of report or the date on which SMS provided and there can be no assurance that future results or events will be consistent with this information. This information is subject to change without any prior notice. SIHL reserves the right to make modifications and alterations to this statement as may be required from time to time. However, SIHL is under no obligation to update or keep the information current.

Nevertheless, SIHL is committed to providing independent and transparent recommendation to its client and would be happy to provide any information in response to specific client queries. Neither SIHL nor any of its affiliates, group companies, directors, employees, agents or representatives shall be liable for any damages whether direct, indirect, special or consequential including lost revenue or lost profits that may arise from or in connection with the use of the information. Past performance is not necessarily a guide to future performance. The disclosures of interest statements incorporated in the Information provided by SMS, report or in newsletter are provided solely to enhance the transparency and should not be treated as endorsement of the views expressed in the report. The analyst for this report certifies that all of the views expressed in this report accurately reflect his or her personal views about the subject company or companies and its or their securities, and no part of his or her compensation was, is or will be, directly or indirectly related to specific recommendations or views expressed in this report.

About Us:

Shah Investor's Home Ltd (SIHL) is an ISO 9001:2008 Certified financial Services Company established in 1994 at Ahmadabad, Gujarat. Customer satisfaction is guaranteed through our diversified product portfolio, professional management and customer first attitude. SIHL was the first broking house in Gujarat with membership in National Securities Depository Ltd (NSDL) and was the first broking name providing services in NSE F&O in Ahmedabad. Today, SIHL ranks among the top most players in Gujarat in retail stock broking area with 45 branches, 350 franchisee across India and providing service to more than 1.25.000 clients.